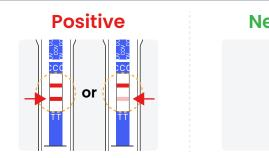
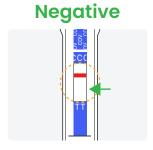
COVID-19 Antigen Nasal Test Kit – Self Test Instruction Guide

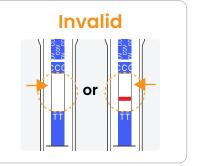


To watch a demonstration video, visit https://www.pathdx.com.au/nasalpenhometest. Freecall us on 1800 728 439 (9am to 7pm AEST).









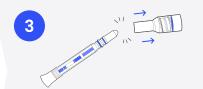
Note: Use test only one time. Test within first 7 days of symptoms. Testing by adult or under adult supervision only.



Wash your hands before the test.



Remove the test from the packaging.



Take the nasal collector out of the base.



Remove the protector from tip.

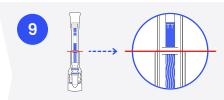




If you have a nose stud in, use the other nostril and rotate 10 times.



Take collector from your nose and hold vertically



Align the top of the base to the middle of the ring.



Wait 15 minutes, then check your results. **Results** will be invalid after 30 minutes. Compare your results with the images shown above.
A Positive result shows both a control line and test line.
A faint test line should be considered positive. Take a PCR laboratory test (regular COVID-19 test) immediately and contact your health provider. No control line means Invalid - push the collector into base & re-test. Call us for advice.

Place kit into plastic disposal bag and dispose of according to your local regulations.